





### Disclaimer



This presentation has been prepared solely for use at the investor/analyst presentation. By attending the meeting where this presentation is made, or by reading the presentation slides, you agree to be bound by the following limitations:

Statements in this presentation, particularly those which relate to management's views and analysis, describing the Company's objectives, projections, estimates and expectations may constitute "forward looking statements" within the meaning of applicable laws and regulations. Actual results may differ materially from those anticipated in the forward-looking statements. The company assumes no obligation to update forward-looking statements to reflect actual results, changed assumptions or other factors.









**Financial Highlights** 



Other Updates



#### **Macro Environment**

- First half volumes lower due to planned shutdowns for installing Bell less top
- Challenging quarter due to high input commodity prices
- Continued strong demand from OEMs for castings
- Tractor Industry witnessed lower demand on account of deficit monsoon affecting the tractor segment volume for casting business

### **Business Operations**

- Oliver acquisition completed, commenced refurbishment activities
- ISMT merger with KFIL in process









**Financial Highlights** 



Other Updates

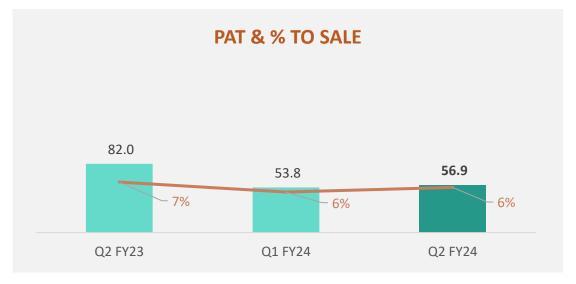
## **P&L Highlights** — Standalone Quarterly







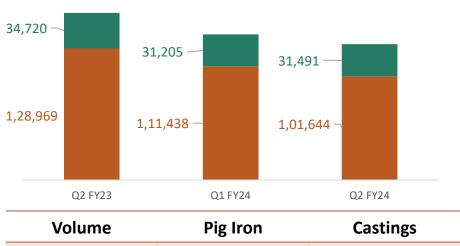




## Volume and Sales Update - Standalone Quarterly

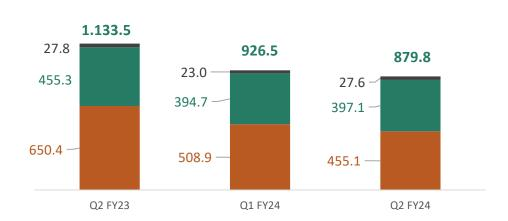


### **VOLUME (MT)**





### **SALES (INR Crore)**



Sales	Pig Iron	Castings
Q-o-Q	-11%	1%
Y-o-Y	-30%	-13%

#### **REALISATION**

	Q2 FY23	Q1 FY24	Q2 FY24
Pig Iron (INR PMT)	50,429	45,663	44,770
Castings (INR Per Kg)	131.13	126.47	126.09

Pig Iron

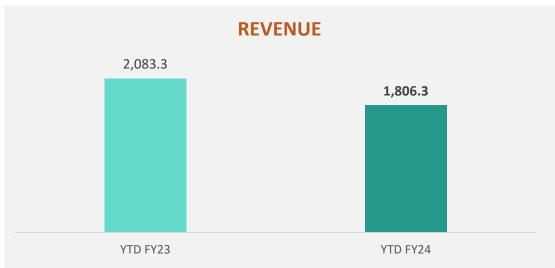
Casting

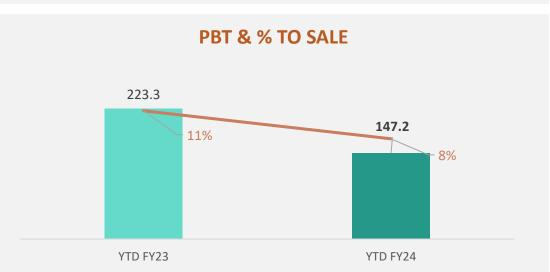
By Products

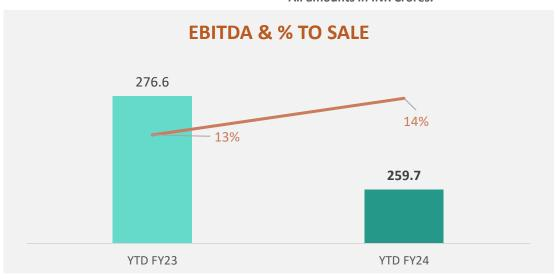
# **P&L Highlights** — Standalone YTD











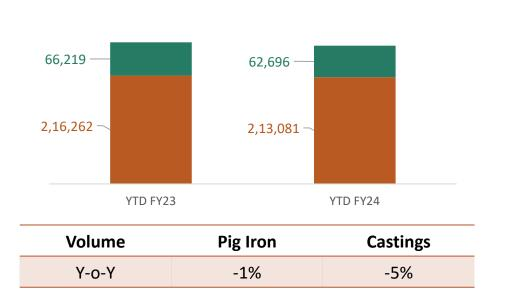


## **Volume and Sales Update - Standalone YTD**



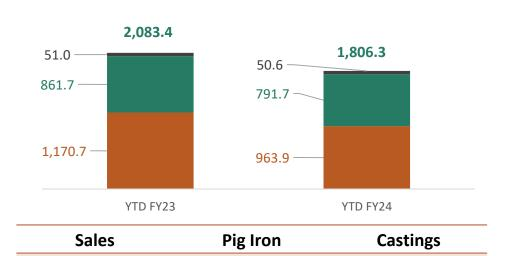
-8%

### **VOLUME (MT)**



### **SALES (INR Crore)**

Y-o-Y



-18%

#### **REALISATION**

	YTD FY23	YTD FY24
Pig Iron (INR PMT)	54,133	45,237
Castings (INR Per Kg)	130.12	126.28

Pig Iron

Casting

By Products





		Quarter ended		Period ended		Year ended	
Particulars	30/09/2023	30/06/2023	30/09/2022	30/09/2023	30/09/2022	31/03/2023	
	Unaudited	Unaudited	Unaudited	Unaudited	Unaudited	Audited	
Revenue from Operations	879.81	926.48	1,133.47	1,806.29	2,083.35	4,149.42	
Other Income	2.44	1.34	21.22	3.78	35.85	42.38	
Total income (1+2)	882.25	927.82	1,154.69	1,810.07	2,119.20	4,191.80	
Expenses							
(a) Cost of Materials consumed	538.70	585.80	757.96	1,124.50	1,364.16	2,639.50	
(b) Purchase of stock-in-trade	0.00	0.00	0.00	0.00	0.00	0.00	
(c) Changes in inventories of finished goods, Stock-in - Trade and work-in-progress	-23.63	-8.96	11.44	-32.59	11.08	-12.43	
(d) Employee benefits expense	38.83	37.43	36.27	76.26	68.75	152.05	
(e) Finance costs	26.99	25.62	20.21	52.61	39.49	84.76	
(f) Depreciation and amortisation	32.24	31.45	25.43	63.69	49.70	103.96	
(g) Other expenses	193.18	185.20	189.33	378.38	362.74	751.93	
Total Expenses	806.31	856.54	1,040.64	1,662.85	1,895.92	3,719.77	
Profit Before tax	75.94	71.28	114.05	147.22	223.28	472.03	
Profit After tax	56.88	53.76	82.00	110.64	165.85	350.70	
EBITDA (excluding other income)	132.73	127.01	138.47	259.74	276.62	618.37	



## **Key Ratios** Standalone

	Qı	uarter Ended		Year Ended		Year Ended	
Particulars	30/09/2023	30/06/2023	30/09/2022	30/09/2023	30/09/2022	31/03/2023	
Material Costs	58.5%	62.3%	67.9%	60.5%	66.0%	63.3%	
Power Costs	3.7%	3.6%	2.9%	3.6%	3.0%	3.2%	
Employee Benefit Expenses	4.4%	4.0%	3.2%	4.2%	3.3%	3.7%	
Finance Costs	3.1%	2.8%	1.8%	2.9%	1.9%	2.0%	
PBT	8.6%	7.7%	10.1%	8.2%	10.7%	11.4%	
PAT	6.5%	5.8%	7.2%	6.1%	8.0%	8.5%	
EBITDA (excluding other income)	15.1%	13.7%	12.2%	14.4%	13.3%	14.9%	

# **P&L Highlights** — Consolidated Quarterly











<sup>\*</sup> Before exceptional Items





		Quarter Ended	d	Period ended	Period ended	Year ended
Particulars	30/09/2023	30/06/2023	30/09/2022	30/09/2023	30/09/2022	31/03/2023
	Unaudited	Unaudited	Unaudited	Unaudited	Unaudited	Audited
Revenue from Operations	1,559.69	1,502.47	1,757.54	3,062.16	3,251.36	6,417.45
Other Income	4.29	4.46	19.99	8.75	32.92	49.33
Total income (1+2)	1,563.98	1,506.93	1,777.53	3,070.91	3,284.29	6,466.78
Expenses						
(a) Cost of Materials consumed	810.15	871.30	1,017.25	1,681.45	1,918.23	3,717.86
(b) Purchase of stock-in-trade	0.00	0.00	0.00	0.00	0.00	0.00
(c) Changes in inventories of finished goods, Stock-in - Trade and work-in-progress	11.41	-44.46	64.16	-33.05	43.96	-19.89
(d) Employee benefits expense	85.74	79.92	76.64	165.66	149.82	319.68
(e) Finance costs	29.74	29.23	24.61	58.97	45.03	95.47
(f) Depreciation and amortisation	57.04	46.68	41.08	103.72	81.74	172.58
(g) Other expenses	400.09	388.32	399.82	788.41	765.92	1,564.09
Total Expenses	1,394.17	1,370.99	1,623.56	2,765.16	3,004.70	5,849.79
Profit Before tax (Before Exceptional Item)	169.81	135.94	153.97	305.75	279.59	616.99
Profit Before tax (After Exceptional Item)	133.08	135.94	153.97	269.02	279.59	616.99
Profit After tax	81.67	92.93	110.98	174.60	213.07	437.33
EBITDA before Exceptional item (excluding other income)	252.30	207.39	199.67	459.69	373.44	835.71









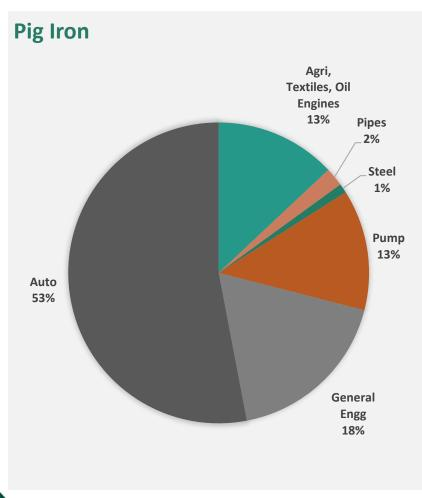
**Financial Highlights** 

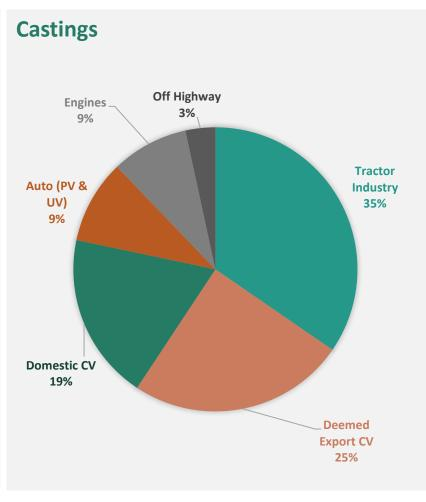


**Other Updates** 

## **End User Profile**









**Updates for Q2 FY 24** 

# **Key Project Updates**



Sr. No	No Project		Key Objective	Proje	Projected timeline for completion		
1	Bell less top for MBF-1	>	Reduction in coal/coke consumption	<b>&gt;</b>	Completed in Sep-23		
2	Machining capacity enhancement	>	Ramping up machine shop capacity	>	FY 2023-24		
3	Pulverized Coal Injection	>	Reduction in coke consumption	>	QIV 2023-24		
4	New Foundry Line at Solapur - Phase II	>	High pressure module; for auto sector opportunity	>	QIV 2023-24		

Updates for Q2 FY 24



### **KFIL Company Secretary:**

Mr. Mayuresh Gharpure

Tel: (020) 66084664

Email: kfilinvestor@kirloskar.com

### **Group Investor Relations:**

Ms. Mayura Bhusari

Tel: (020) 29704374

Email: mayura.bhusari@kirloskar.com